ATLANTIC LOTTERY COUPONS

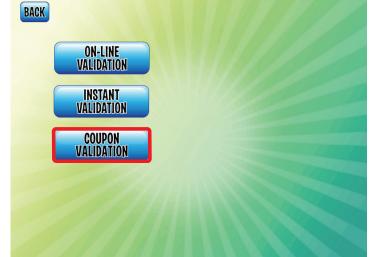
On occasion, Atlantic Lottery may set-up special player programs, incentives and promotions at various retail sites. Some promotions may issue coupons that you will need to validate.

A player must present coupon before purchase.

If a player presents you with a coupon, here's what you need to know:



VALIDATE COUPON



1. Select **VALIDATE** on the main selling screen of your lottery terminal.

2. Select COUPON VALIDATION.



3. **SCAN** the coupon barcode. If the barcode will not scan, manually enter the number located below the barcode to validate the coupon.

BACK HELP		
Öxx 1	2 3 4 5	
649 1	2 3 4 5 6	
LOTTO 🛛 📘	2 3 4 5	
COKER 1	2 3	
	2 3 4 5 +	
KENO 1	2 3 4	
See 1	2 3 4	
Bucko (RA		

4. A screen will appear for you to select the appropriate game.

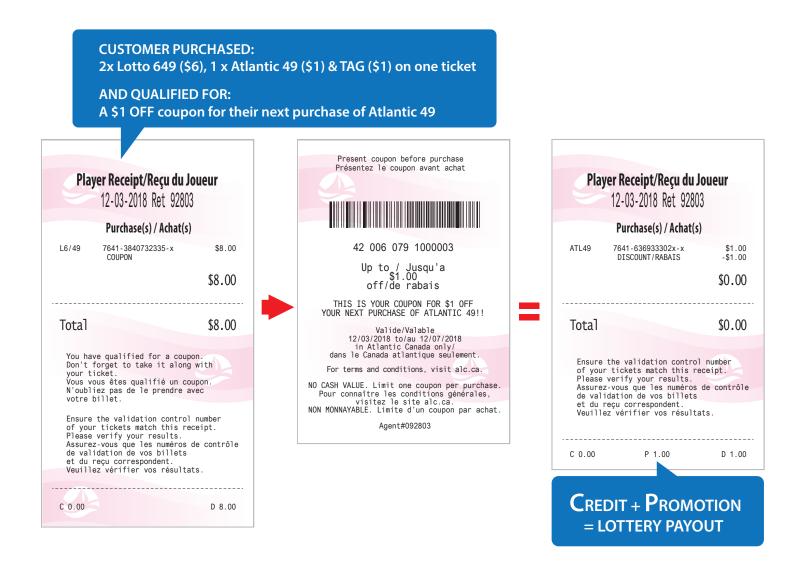


PLAYER RECEIPT

The Player Receipt contains the results of all validations with control numbers. There is a tally on the bottom of the Player Receipt. The total of payouts and sales (credits & debits) means easier entry of lottery transactions into your POS system. The value of all free draw tickets is included.

When you validate a coupon, you will notice a "P" on the bottom of the player receipt. This shows the validation results of a promotion coupon.

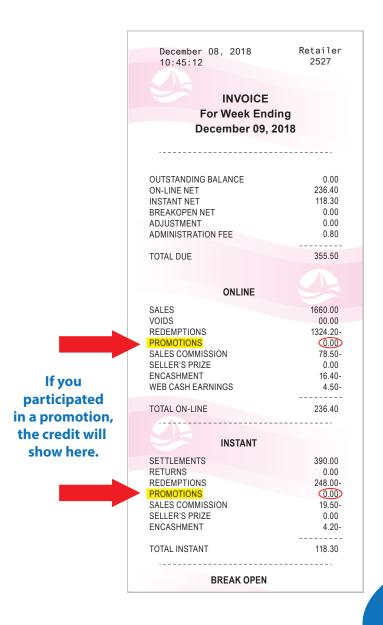
Make sure to give the Player Receipt to the customer along with the coupon and the tickets that were validated and/or purchased.



SALES REPORTS & INVOICE

To view promotion activity at your store, check out the following reports available on your lottery terminal:

- DAILY SALES REPORT
- WEEKLY SALES REPORT
- DAILY RECONCILIATION REPORT
- WEEKLY RECONCILIATION REPORT
- WEEKLY INVOICE





The player was awarded a \$1 OFF A49 coupon with purchase of 2xL649 + 1xA49 + 1xTAG on one ticket.

Report shows two A49 purchases & \$1 OFF in Promotion line.